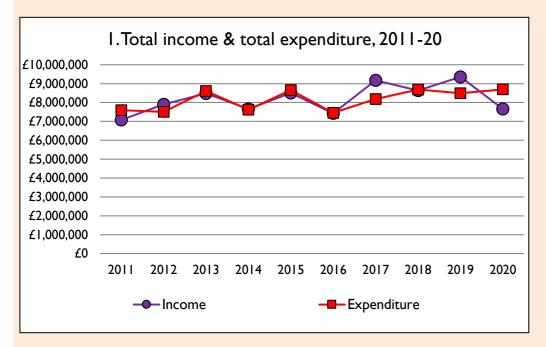
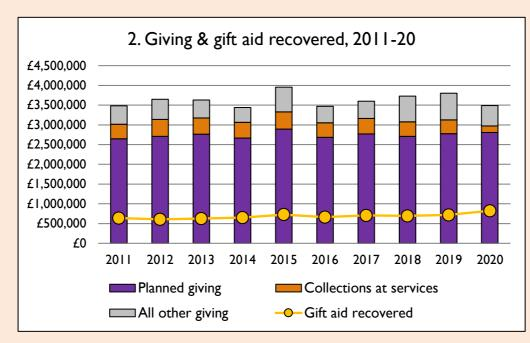
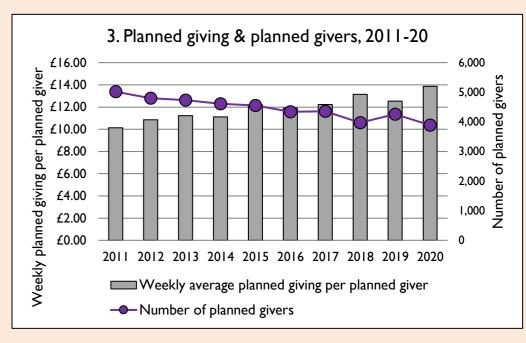
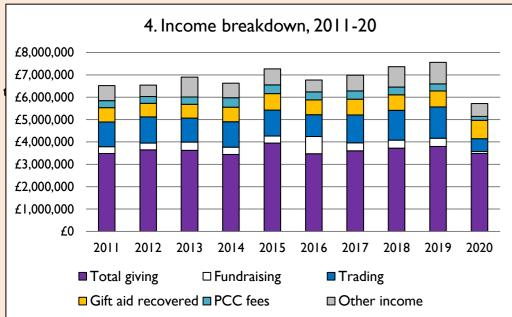
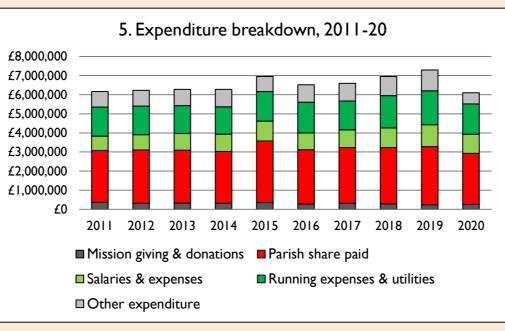
Finance dashboard for the Archdeaconry of LEEDS in the Diocese of Leeds

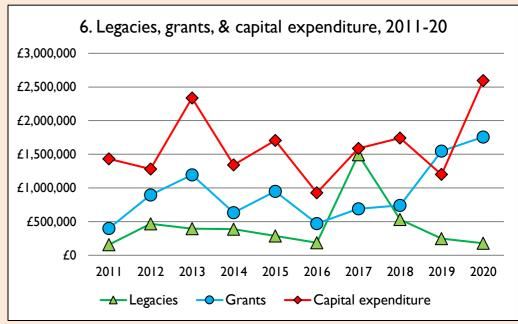


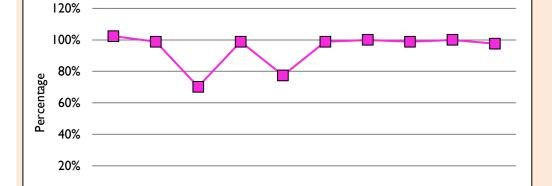












2011 2012 2013 2014 2015 2016 2017 2018 2019 2020

--- % of churches submitting a return

7. Return of Parish Finance response rate, 2011-20

Weekly average planned giving per planned giver (2020)

Archdeaco £13.87 Diocese: £12.38

Number of churches in archdeaconry (2021): 84 Number of parishes in archdeaconry (2021): 72 Archdeaconry code: 463

Notes & definitions

This dashboard contains figures for churches currently in the archdeaconry. It includes **submitted figures** & **estimates** for churches that did not submit returns.

Graph 2 shows a detailed breakdown of the **Total giving** figure in graph 4.

Graph 3: Planned giving = Tax efficient planned giving + Other planned giving; Planned givers = Tax efficient planned givers + Other planned givers.

Graph 4 shows income other than grants and legacies.

Graph 4: **Total giving** = Tax efficient planned giving + Other planned giving + Collections at services + All other giving, including Special Appeals.

Graph 4: Other income = Dividends, interest, income from property + Any other income.

Graph 5 shows expenditure other than capital expenditure.

Graph 5: Other expenditure = Fund-raising activities + Mission and evangelism costs + Cost of trading + Other expenses.

Graph 5: Running expenses & utilities also includes governance costs.

Graphs I-6: Unrestricted and Restricted amounts have been combined.

For further definitions please see the guidance notes attached to the Return of Parish Finance:

https://parishreturns.churchofengland.org/

Variations in figures from year to year may be the result of changes in parish/archdeaconry structure, or imperfectly estimated figures for non-reporting churches.

Number of churches that submitted a return: 2011 86; 2012 83; 2013 59; 2014 83; 2015 65; 2016 83; 2017 84; 2018 83; 2019 84; 2020 82.

Produced by the Research and Statistics Unit, Church House, Great Smith Street, London SWIP 3AZ. Date of production: 14/2/22.

Follow us on Twitter:
@cofestats



Every effort has been made to ensure that data are reliable. We would be grateful to be notified of any significant errors or omissions by email to statistics.unit@churchofengland.org