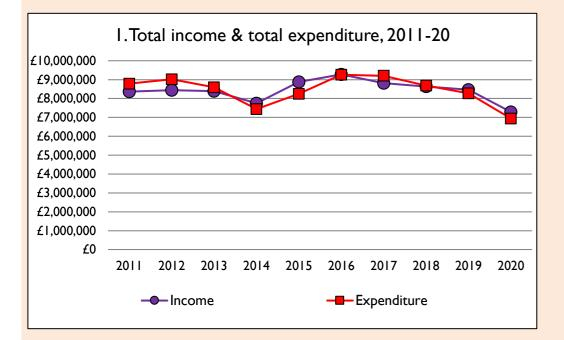
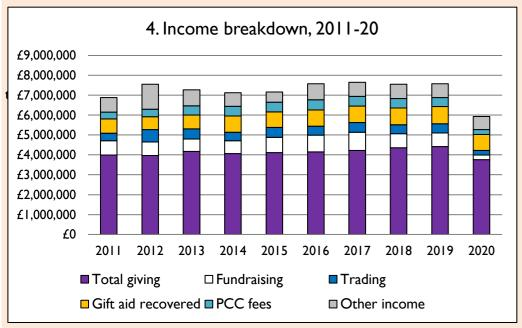
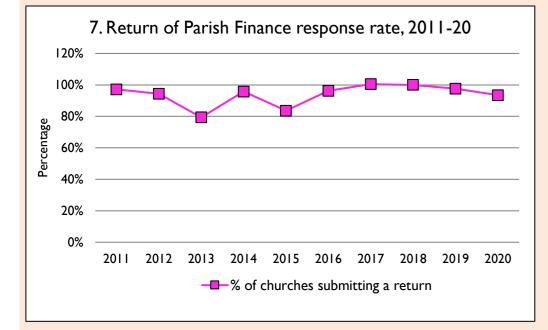
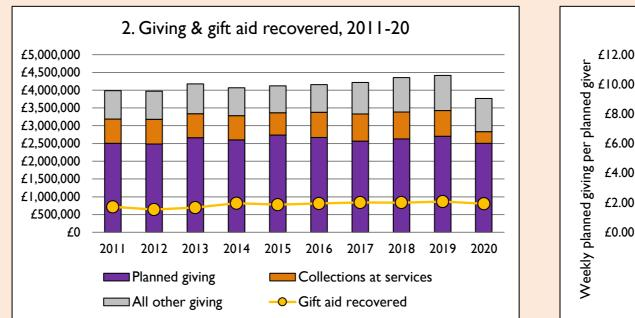
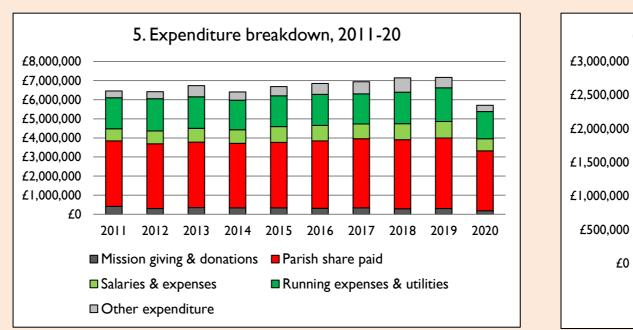
Finance dashboard for the Archdeaconry of Richmond and Craven in the Diocese of Leeds











Weekly average planned giving per planned giver (2020)	
Archdeaco	£10.49
Diocese:	£12.38

Notes & definitions

This dashboard contains figures for churches currently in the archdeaconry. It includes submitted figures & estimates for churches that did not submit returns. Graph 2 shows a detailed breakdown of the **Total giving** figure in graph 4.

Graph 3: Planned giving = Tax efficient planned giving + Other planned giving; Planned givers = Tax efficient planned givers + Other planned givers. Graph 4 shows income other than grants and legacies.

Graph 4: Total giving = Tax efficient planned giving + Other planned giving + Collections at services + All other giving, including Special Appeals. Graph 4: **Other income** = Dividends, interest, income from property + Any other income.

Graph 5 shows expenditure other than capital expenditure.

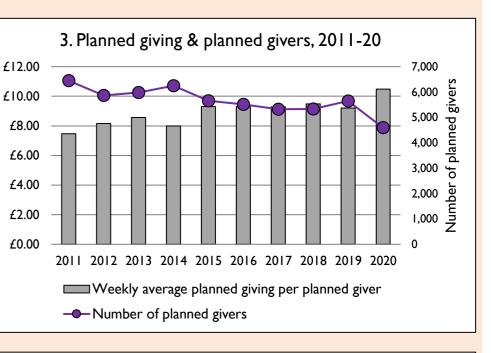
Graph 5: Other expenditure = Fund-raising activities + Mission and evangelism costs + Cost of trading + Other expenses. Graph 5: Running expenses & utilities also includes governance costs.

Graphs 1-6: Unrestricted and Restricted amounts have been combined.

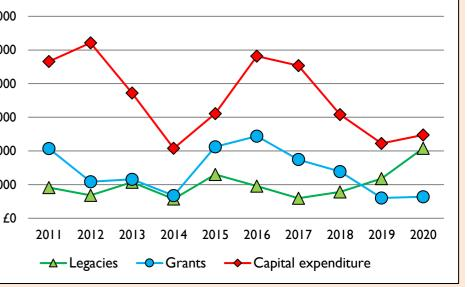
For further definitions please see the guidance notes attached to the Return of Parish Finance:

Variations in figures from year to year may be the result of changes in parish/archdeaconry structure, or imperfectly estimated figures for non-reporting churches. Number of churches that submitted a return: 2011 207; 2012 201; 2013 169; 2014 204; 2015 178; 2016 205; 2017 214; 2018 213; 2019 208; 2020 199. Produced by the Research and Statistics Unit, Church House, Great Smith Street, London SWIP 3AZ. Date of production: 14/2/22. Every effort has been made to ensure that data are reliable. We would be grateful to be notified of any significant errors or omissions by email to statistics.unit@churchofengland.org





6. Legacies, grants, & capital expenditure, 2011-20



Number of churches in archdeaconry (2021): 213 Number of parishes in archdeaconry (2021): 139 Archdeaconry code: 465

https://parishreturns.churchofengland.org/

Follow us on Twitter: @cofestats

THE CHURCH **OF ENGLAND Research and Statistics**